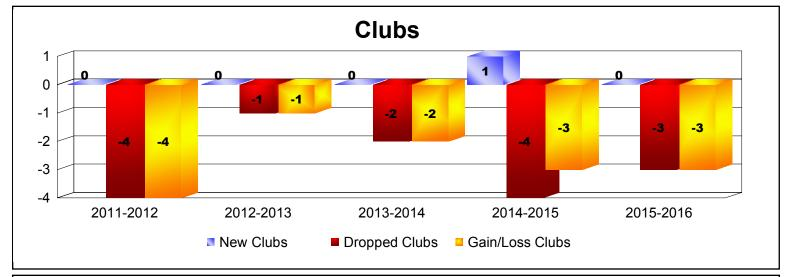
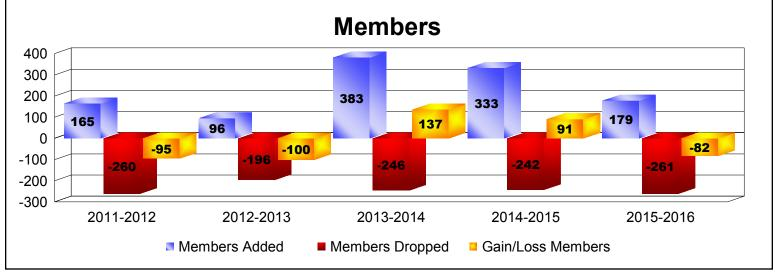
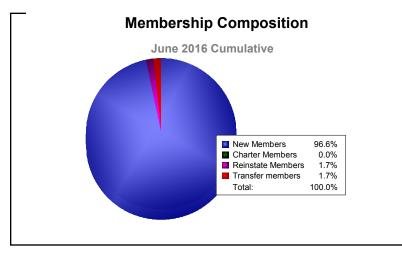
District 330 C

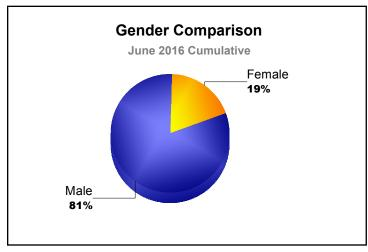
As of June 2016 Cumulative

Year	New Clubs	Dropped Clubs	Gain/ Loss Clubs	New Members	Charter Members	Reinstate Members	Transfer Members	Total Member Added	Total Members Dropped	Gain/ Loss Members
2011-2012	0	-4	-4	141	0	3	21	165	-260	-95
2012-2013	0	-1	-1	95	0	1	0	96	-196	-100
2013-2014	0	-2	-2	377	1	1	4	383	-246	137
2014-2015	1	-4	-3	284	20	2	27	333	-242	91
2015-2016	0	-3	-3	173	0	3	3	179	-261	-82
Average	0	-3	-3	214	4	2	11	231	-241	-10









MBR0065 Page 1 of 1 9/15/2016 10:43:43AM